

United States Department of Agriculture

Forest Service

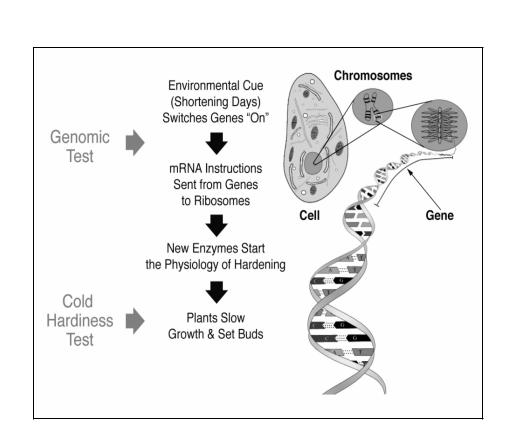
Pacific Northwest Region

R6-CP-TP-04-2006



# **Forest Nursery Notes**

## **Summer 2006**



Please send address changes to Rae Watson. You may use the Literature Order Form on page 36 to indicate changes.



## **Forest Nursery Notes Team**

R. Kasten Dumroese, Editor-In-Chief USDA Forest Service Southern Research Station 1221 S. Main Street Moscow, ID 83843-4211 TEL: 208.883.2324 FAX: 208.883.2318 E-Mail: kdumroese@fs.fed.us

Tom D. Landis, Lead Author and Editor Forest Nursery Consultant 3248 Sycamore Way Medford, OR 97504-9005 TEL: 541.245.6892 FAX: 541.858.6110 E-Mail: nurseries@aol.com

Rae Watson, Layout and Author USDA Forest Service 2606 Old Stage Road Central Point, OR 97502 TEL: 541.858.6131 FAX: 541.858.6110 E-Mail: rewatson@fs.fed.us

Laura Hutchinson, Library Services USDA Forest Service North Central Research Station 1992 Folwell Avenue St. Paul, MN 55108 TEL: 651.649.5272 E-Mail: Ihutchinson@fs.fed.us

This technology transfer service is funded by: USDA Forest Service, State and Private Forestry

The U.S. Department of Agriculture (USDA) prohibits discrimination in all its programs and activities on the basis of race, color, national origin, age, disability, and where applicable, sex, marital status, familial status, parental status, religion, sexual orientation, genetic information, political beliefs, reprisal, or because all or part of an individual's income is derived from any public assistance program. (Not all prohibited bases apply to all programs.) Persons with disabilities who require alternative means for communication of program information (Braille, large print, audiotape, etc.) should contact USDA's TARGET Center at (202) 720-2600 (voice and TDD). To file a complaint of discrimination, write USDA, Director, Office of Civil Rights, 1400 Independence Avenue, S.W., Washington, D.C. 20250-9410, or call (800) 795-3272 (voice) or (202) 720-6382 (TDD). USDA is an equal opportunity provider and employer.

## **Nursery Meetings**

This section lists upcoming meetings and conferences that would be of interest to nursery, reforestation, and restoration personnel. Please send us any additions or corrections as soon as possible and we will get them into the next issue.

The exhibition, **Nursery Machinery 2006**, is taking place **August 17 and 18, 2006** at the Horticulture Centre in Ellerhoop, Kreis Pinneberg, Germany. Exhibition and registration forms are available at:

E-Mail: info@baumschultechnik.de TEL: 0049.0.4101.205922 FAX: 0049.0.4101.20593 WEB: www.baumschultechnik.de www.nurserymachinery.com

The 26th Annual Meeting and Conference of the **Forest Nursery Association of British Columbia** will be held September 18 to 20, 2006 at the Penticton Lakeside Resort Convention Centre and Casino in Pentiction, BC.

For conference information please contact:

Gary de Boer Eagle Rock Nursery & Seed Orchard Tolko Industries Ltd. TEL: 250.546.2272 FAX: 250.546.8600 E-Mail: garry.deboer@tolko.com For registration information please contact:

FNABC 2006 Wendy Clarke 7040 Brewer Road Vernon, BC E-Mail: wmclarke@shaw.ca

The **5th Eastern Native grass Symposium** is scheduled for **October 10-14, 2006** at the Holiday Inn Conference Center in New Cumberland, PA. This meeting will be a great opportunity to meet and network with others who are growing, planting or managing native grasses. The comprehensive agenda includes over 50 oral presentations, 30 posters, and several field trips. You can save \$50 by registering before September 1. To view the latest agenda and motel registration information, go to:

http://www.pa.nrcs.usda.gov/engs.html




Photo by AL Myatt

Dr. James P. Barnett (left) received a life-time achievement award from the Southern Forest Nursery Association during their bi-annual meeting held in Tyler, Texas, July 10–13, 2006. Dr. Barnett was recognized for more than four decades of scientific research as a USDA Forest Service employee. Jim dedicated his career to enhancing seed germination and nursery practices toward improved reforestation and afforestation success of southern pines in the southeastern United States, and was recognized as an international authority on nurseries and regeneration. The award was presented by Kas Dumroese, a scientist in Jim's research project.

In recognition of his vision and leadership in Forest Regeneration his contributions will live on through generations to come.

## Seedling Quality Testing at the Gene Level

By Thomas D. Landis and Monique F. van Wordragen

Nursery managers are all too familiar with the critical importance of determining the proper lifting window for nursery stock. Plants that are harvested too early are damaged during the lift-and-pack process and also store poorly. Currently, the best physiological test for determining the lifting window is to measure cold hardiness by the whole plant freezing or electrolyte leakage tests. For example, conifer nurseries in British Columbia use 0 °F (-18 °C) as the hardiness level when it is safe to begin harvesting. While these cold hardiness tests are useful, they typically take one to several weeks to produce results and a series of tests must be done during the fall to track cold hardiness development. Wouldn't it be great if there were a quick and accurate test to determine exactly when the cold hardiness process started?

**Genomic Testing**— Genomics, or gene-expression analysis, is a relatively new discipline that allows us to look inside plant tissues at the chemical signals that trigger specific physiological events such as the development of cold hardiness (Figure 1). In living organisms, each developmental step and every interaction with the environment is orchestrated by DNA encoded genes. Therefore, the physiological condition of a plant can be determined by analyzing the activity profile of its genes.

Sounds great, but the trick is to identify which gene or genes are involved in the cold hardiness process. Gene expression analysis uses microarrays or biochips to simultaneously examine thousands of genes from a sample of plant tissue and determine their level of activity. In this way, plant response to environmental cues can be closely examined and this information used to identify the genes that are involved in hardening. Once these indicator genes have been identified, then a chemical assay can be developed to measure their activity. Changes in the expression of specific genes are thus an accurate and early indicator for the development of cold tolerance. And, because it can identify the start of the hardening process, genomic testing is much more useful that traditional cold hardiness tests that only provide information several weeks after hardiness has already developed (Figure 1).

**The Research**— I know that this sounds like Star Wars technology but researchers in Europe have already identified the genes involved in the cold hardiness of Scots pine (*Pinus sylvestris*) and European beech (*Fagus sylvatica*) seedlings. The study was performed in 4 countries (Denmark, the Netherlands, Scotland, and Sweden) and involved both research institutes and

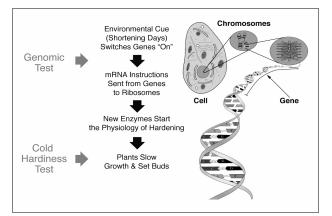


Figure 1 – Genomics tests of physiological and morphological processes such as cold hardening will give nursery managers an early warning, compared to traditional seedling quality testing.

operational forest nurseries. The main objective was to monitor shoot cold tolerance and bud dormancy of pine and beech seedlings before, during, and after refrigerated storage with the shoot electrolyte leakage (SEL) test. Because pine and beech represent broadleaved and gymnosperm trees, they differ in the morphological and perhaps physiological development of cold hardiness. These cold hardiness test results were correlated with gene expression using genomics technology, which led to the development of a rapid, predictive molecular diagnostic test.

Seedlings were grown in climate-controlled environments for the initial identification of the relevant hardiness genes, followed by outdoor nursery trials to monitor the actual development of cold hardiness. A standard provenance of each species was tested at each research location along with seedlings from a local seed source. This testing procedure allowed comparisons of most parameters that are known to influence dormancy and cold hardiness such as geographic origin, genetic background, and nursery cultural history

Dehydrins are one of several proteins that were already known to be specifically associated with the onset of cold hardiness in red-osier dogwood, rhododendron, and blueberry. The European research trials identified the specific dehydrins and other proteins that are linked to cold hardiness in Scots pine and European beech seedlings. Once the specific genes were identified, the researchers used genomics technology to identify when they were activated. These genetic response data were analyzed with sophisticated statistical techniques, which revealed 3 different gene groups that were correlated to the cold hardening process. In samples from different provenances, genes from each group displayed a characteristic gene expression profile during the acquisition of frost hardiness.

#### A Simple Explanation of How the Test Works-

Enzymes are proteins that trigger all of the many physiological processes in organisms, and they are created out of amino acids in the cell nucleus. If you ever wondered why your nursery crops require so much nitrogen, each amino acid contains nitrogen and the proteins they constitute make up about half of the dry weight of a cell. Each type of protein has its own unique structure and function. An *E. coli* bacterium, one of the simplest organisms, contains over a 1000 different proteins that switch on and off at genetically-controlled times to perform the chemical reactions that sustain life.

To create an enzyme, the cell must first transcribe the genetic information stored in the DNA into messenger RNA (mRNA). The strand of mRNA then moves over to a ribosome which is an enzyme that can stitch the proper sequence of amino acids together using the mRNA blueprint. The long chain of amino acids is an enzyme that folds into its characteristic shape, floats free, and begins performing a specific reaction (Figure 1).

The N-Sure Cold Hardiness Test - The European research identified three indicator genes that together provide enough information to give an accurate estimate of the cold hardiness stage of the seedling. The corresponding genes dominate the hardening process in all of the Scots pine provenances that were studied and strongly correlated with SEL values. Activity of indicator genes, two differentially-regulated dehydrins and one control gene, is measured in a cold hardiness test developed by the company N-Sure. The dehydrin genes have different biological roles - one is involved in general drought and cold resistance and is active during growth and initial stages of hardening. The other one is highly specific for development of fully hardened buds, and the activity of the corresponding gene peaks when maximum cold hardiness has been attained. The assay is based on the relative activity of these 3 genes. The N-Sure test has been validated with many seed sources of Scots pine grown at different geographical locations in Europe with different nursery regimes and has proven to be highly consistent. The reason for this is that a biological process of crucial importance for hardiness is monitored. Recently, the test has been adapted for use with Norway spruce (Picea abies) as well.

The assay will be sold as a sampling kit that contains all necessities for taking and stabilizing a representative sample from a batch of seedlings. For example, a composite sample of bud tissue could be collected from seedlings receiving cultural treatments to stimulate dormancy. The stabilized sample can be sent by regular mail, and upon arrival in the test lab the result will be available within 24 to 48 hours (Figure 2). The company that will commercialize the tests is a spin-off from

Wageningen University and Research Centre, the Netherlands, and is called N-Sure. The seedling assay will be part of the first market introduction series of N-Sure, planned for 2007. If there is interest from the US and Canadian nurseries, N-Sure will be looking for a business partner in Northern America for reselling the tests.

For more information, contact:

Monique F. van Wordragen, Programme Co-ordinator Applied Plant Genomics P.O. Box 17 6700 AA Wageningen The Netherlands TEL: 317.475114 FAX: 317-475347 E-mail: monique.vanwordragen@wur.nl Website: www.afsg.wur.nl or www.qualitygenomics.nl

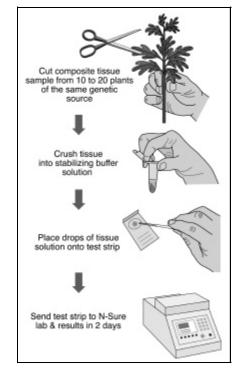


Figure 2 – The N-Sure test provides a quick and accurate way to monitor cold hardiness and dormancy of nursery stock.

**Summary** - Gene expression analysis is a promising new way to determine when the cold hardiness and dormancy process starts in plants. One of the most attractive features of genomic testing is that it provides a much earlier indication than traditional cold hardiness testing. While it has proven its usefulness in European Forest Nurseries, with pine, beech, and spruce, further operational testing needs to be done with North American species and nursery cultural practices.

## Monitoring Electrical Conductivity in Soils and Growing Media

By Thomas D. Landis and R.Kasten Dumroese

#### Introduction

As part of the Western Forest and Conservation Nursery Association meeting this year, we held a training session on monitoring electrical conductivity (EC) in container stock. There are many new testing instruments and techniques that make monitoring quicker and easier so let's look at some of them. Note that, due to space limitations, this is a condensed version and a much more detailed article will appear in the 2006 National Nursery Proceedings.

What is EC? EC is a measure of the salinity (total salt level) of an aqueous solution. Pure, distilled water is a perfect insulator and it's only because of dissolved ions that it can conduct electricity at all (Figure 1A). An EC meter measures the electrical charge carried by the ions that are dissolved in a solution— the more concentrated the ions, the higher the reading.

In nurseries, dissolved ions come from two sources (Figure 1B). First, all irrigation water contains some salt ions as rain water trickles through the soil and rocks. The amount of the "background" salinity is a function of the local geology and climate. Soils and parent material have a major effect. Soils derived from marine sediments will contain high levels of sodium, chloride and sometimes boron. Water running through calcareous rocks or soils picks up calcium, magnesium and bicarbonate ions. Irrigation water from dry climates will have higher salinity than water from a humid climate. This only makes sense because, when water evaporates, the dissolved salts are left behind and the remaining solution would have a higher EC reading.

The second source of salinity in soils or growing media is from added fertilizers (Figure 1B). The release of salts varies considerably depending on how you are fertilizing. When fertigating, the soluble fertilizer that you inject into the irrigation water can be measured immediately. In fact, the best way to check the accuracy of your injector is to measure the EC of the applied fertigation solution. If you are incorporating controlled-release fertilizers into the soil or growing medium, however, then the salts are released according to fertilizer coating, water levels, and temperature. Most solid organic fertilizers release their nutrients very slowly and are less temperature or moisture dependent. Liquid organics release nutrients more rapidly but still much slower than soluble fertilizers.

**EC Units.** The physics and politics of this subject are complicated but think of it this way. We're measuring electrical conductance which is the inverse of resistance.

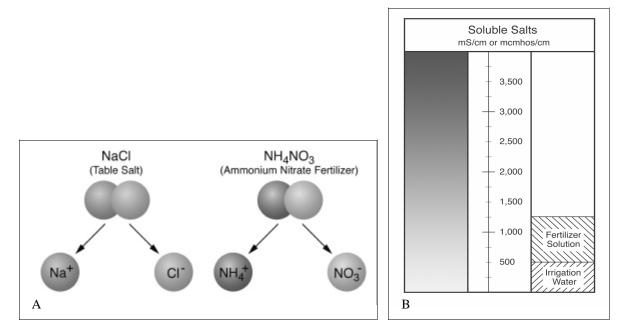


Figure 1A/B - Dissolved salts in irrigation water can be measured with electrical conductivity because they are electrically charged (A). In soil or growing media, the total salt load comes from natural sources and fertilizers (B).

The unit of resistance is an ohm, and just to be cute, they call the unit of conductance a mho (pronounced "mow"), which is ohm spelled backwards. The most commonly used EC units in horticulture are micromhos per centimeter ( $\mu$ hos/cm), and the SI units of microsiemens per centimeter ( $\mu$ S/cm) which are equivalent. Because electron activity is strongly dependent on temperature, all EC measurement must be adjusted to a standard temperature of 77 °F (25 °C).

## **EC Sampling Procedures**

Remember that we are interested in measuring the conductivity of an aqueous solution. With irrigation water, this is simple but sampling becomes more difficult when we are measuring EC in field soil or in the growing medium inside a container. Remember also that conductivity changes with water content. With that in mind, let's look at 5 common techniques for measuring EC in nurseries. All have advantages and disadvantages, and each will give you a different EC reading. Note that we are concerned with both absolute readings, and relative changes over time.

The best EC technique will also depend on where you are using it - in bareroot soils or in containers. The EC method you choose will also depend on what size container you are sampling.

For every EC technique described below, use distilled water that you can buy at your grocery store. This prevents confounding the EC readings with background salinity of the irrigation water.

**Saturated Media Extract (SME).** This technique is the laboratory standard that is used by commercial soil and water testing laboratories. If you are interested in absolute EC values, this is the only choice. The SME method uses saturation as the standard soil or media

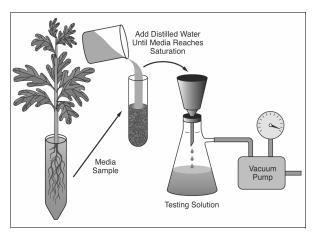


Figure 2 - The saturated media extract (SME) technique is the laboratory standard, and is the only way to obtain absolute EC readings.

water content, and hence the name. Okay, but how do you get the saturated water out of the soil or container and how do you get enough solution so that you can measure the EC?

The laboratory technique consists of collecting a sample and adding enough distilled water so that it just glistens. Then, a vacuum pump sucks the solution into a beaker so that it can be measured (Figure 2). A practical modification of the SME technique is to collect a sample of soil or growing medium, bring it to saturation moisture content, place it into cheesecloth, and squeeze to obtain the solution.

The SME has a major advantage over the other methods in that the amount of water is always the same, and so the moisture content of the soil or media at the time of monitoring isn't important. Of course, even if you had the necessary laboratory equipment, you probably wouldn't have the time to do this procedure every time.

Table 1— Comparison of Various Techniques of Measuring Electrical Conductivity in Nurseries								
EC Technique	EC Readings (µS/cm)		Soil	Containers	Soil	CRF		
Saturated Media Extract	1,000	2,000	3,000	4,000	Yes	All but miniplugs	Yes	Yes*
1:2 Dilution	300	700	1,200	1,600	Yes	All but miniplugs	Yes	No
Pour-Through	1,500	2,800	4,200	5,500	No	All but miniplugs & very large sizes	No	Yes
Plug Squeeze	1,300	2,700	4,100	5,600	No	Jiffy, Cone-tainers, Rootrainers, miniplugs	No	No
Direct Sensor	700	1,300	1,800	2,400	Yes	All but miniplugs	Yes	Yes
(modified from Fisher and others 2006b) *=vacuum extraction, not squeezing								

Off the record, this is the reason that growers didn't used to monitor EC very frequently.

Since SME is the lab standard and is the only way to measure absolute EC, researchers have constructed a table to illustrate how the other techniques compare (Table 1). Note that all the techniques are not suitable for bareroot soils. Container size and controlled release fertilizers also have an effect on which of the EC monitoring techniques will work. Miniplugs are so small that they are hard to handle or the stabilized media creates problems; on the other hand, the plug squeeze technique is ideal for miniplugs with stabilized media. It also works well for Jiffy cells, Ray Leach and Spencer-Lemaire containers. Obviously, very large (> 1 gallon) containers have size and weight limitations.

The use of controlled-release fertilizers (CRF) has complicated the measurement of EC. Because the prills are very fragile, even collecting a sample or squeezing it can damage them. Broken prills will release all their fertilizer salts at once and artificially elevate the EC reading. Thus, some of the EC monitoring procedures should not be used when incorporating CRF (Table1).

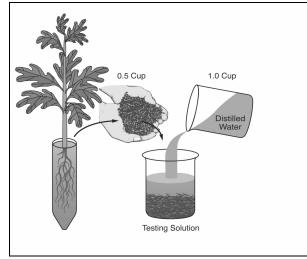


Figure 3 - The 1:2 dilution procedure produces plenty of solution to measure but is destructive and must be calibrated to the SME technique.

**1:2 Dilution**. This is the most popular of the several dilution techniques and uses 1 part of soil or growing media to 2 parts distilled or deionized water (Figure 3). For example, take a half cup of soil or media, place it into a beaker, and add 1 cup of water. Remember that you can't use tap water because it will contain some dissolved salts and will confound your readings. Compress or squeeze the slurry and take your EC reading. This is a popular technique because it gives you plenty of solution to measure but, because it contains much more water than at saturation, your readings will

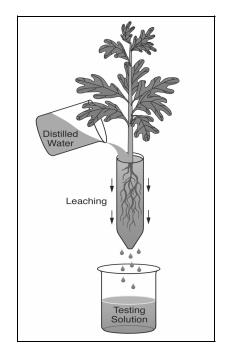


Figure 4 - The pour-through technique works for all containers except miniplugs and larges sizes, and is ideal when using controlled-release fertilizers

also be "diluted" compared to the standard SME technique (Table1). Also, it's difficult to always use the same amount of pressure to squeeze out the sample solution. However, if you are consistent in the volume and compression of your samples and always sample at about the same degree of soil or media moisture content, the 1:2 dilution will give you good relative EC readings for tracking changes.

Pour-Through. This is a relatively new technique for measuring EC in containers, and works for all container types except for miniplugs where their short height stops the media solution from freely draining. It would also be impractical for very large containers which are difficult to move (Table 1). The pour-through process consists of 2 steps (Figure 4). First, medium in a container is progressively irrigated until saturated, and then left to stand for about 2 hours. Or, just do the procedure 2 hours after irrigation. Next, pour a volume of distilled water onto the media surface to produce about 100 ml of leachate. Of course, this depends on container volume and type of growing media. Make sure and apply the water slowly enough that it doesn't run off and down the insides of the container. The idea is to have the applied water force out the solution surrounding the roots. The pour-through technique is ideal for growing media with controlled-release fertilizers because the prills are not squeezed or otherwise damaged (Table 1). Therefore, this method is ideal for outdoor growing compounds where controlled release fertilizers are the standard.




Figure 5 - Although developed for miniplugs, the plug squeeze technique can be used for any containers where the root plug can easily accessed.

Plug Squeeze. This procedure, which is also know as the press extraction method, was developed for monitoring miniplugs, especially with stabilized media (Figure 5). It can also be used with Jiffy<sup>™</sup> pellets, flexible containers such as RL Cone-tainers<sup>™</sup> which can be squeezed, and with Spencer-Lemaire Rootrainers<sup>TM</sup> where the plug can be easily removed (Table 1). The plug squeeze technique would also work with any container type after the root plug has developed to a point where it can be easily extracted. The plug squeeze technique begins with saturating the plugs and waiting about 1 hour for excess water to drain away. Then, just remove the plugs and squeeze the media solution into a beaker. Depending on plug size, it will take several repetitions before enough solution is obtained to take a reading. The obvious question is whether the amount of squeeze pressure will affect the results, but research has proven that this is not a concern for miniplugs. For larger plugs, however, it would be best to keep the amount of squeeze pressure fairly constant.

Direct Sensor. This last EC monitoring technique has only been possible within the last decade or so because of The second consideration is that plants vary considerably new instruments such as the Field Scout<sup>®</sup> Soil & Water EC Meter. These new EC meters have probes small enough that they can be inserted directly into growing media (Figure 6). The obvious advantage of the direct sensor procedure is that readings can be taken quickly and non-destructively. Just be sure that the probe has good contact into the growing medium, and always test at Absolute values. By far, the most research has been the same media moisture content. The recommendation is to monitor about 1 hour after irrigation or fertigation. Operational testing with this procedure has shown that it



Figure 6 - The newest EC meters have probes small enough that you can take measurements directly from soil or growing media.

works best on miniplugs and other small containers. Readings in larger containers can shown serious variation and so the reading should always be at a standard depth and at the same moisture content. As with any of the other techniques, it would be best to calibrate your direct sensor meter to standard SME measurements (Table 1). Just a word of caution-if you insert the probe into a medium containing CRF and the tip of the probe punctures a prill or is in very close proximity to a prill, the EC reading might be extremely high, requiring a second insertion of the probe into a different area.

### **Evaluating EC test results**

Okay, now that you've got a bunch of EC values from your soil or growing medium, what do they mean? The first thing to remember is that your EC reading is a combination of the base salinity of your irrigation water and dissolved fertilizer salts (Figure 1A):

Soil or Media EC = Water Salinity + Fertilizer

in their salinity tolerance and nutritional requirements. Some native plants, like quaking aspen, seem to grow without almost any fertilizer at all whereas others, like western white pine, have to be forced with high fertility levels.

done with the SME technique so that should always be your standard. For ornamental plants, researchers have developed some relative ranges when using one of the

other field techniques (Table 2). Of course, the best recommendation is to monitor your crops regularly and record the information along with growth measurements and observations on plant health.

Trends. One of the real benefits from monitoring EC during the crop cycle is to develop your own standards and to plot your readings to show trends. Monitoring trends is particularly important when using CRF fertilization where nutrient release is completely dependent on temperature and moisture.

### **Conclusions and Recommendations**

Monitoring electrical conductivity is a good way for growers to keep track of fertilization, and several techniques are available. The most appropriate technique Fisher PR, Douglas AC, Argo WR. 2006b. How to soil depends on whether you grow in bareroot beds or in containers, the size and type of container, and whether you fertigate or use controlled-release fertilizers. For absolute EC values, the saturated media extract technique EC Meter. URL:http://www.specmeters.com (accessed is the accepted standard and the other methods can be calibrated to it. Monitoring EC trends also provides very good information and, because the values are relative. any of the techniques can be used.

### **References:**

Fisher PR, Argo WR. 2005. Electrical conductivity of growing media: why is it important? Greenhouse Management and Production 25(5):54-58. Scoggins HL, Nelson PV, Bailey DA. 2000. Development of the press extraction method for plug substrate analysis: effects of variable extraction force on pH, electrical conductivity, and nutrient analysis. HortTechnology 10(2):367-369.

Fisher PR, Douglas AC, Argo WR. 2005a. Testing method provides steady results. Greenhouse Management and Production 25(9):46-50.

Fisher PR, Douglas AC, Argo WR. 2005. Onsite soil testing of growing media pH and EC. Greenhouse Management and Production 25(8):60-62, 64, 66.

Fisher PR, Douglas, AC, Argo, WR. 2005b. Use the 1:2 testing method for media-pH and EC. Greenhouse Management and Production 25(11):46-50.

Fisher PR, Douglas AC, Argo WR. 2006a. Four steps to better pour-through. Greenhouse Management and Production 26(2):50-54.

test small containers. GM Pro 26(03): 46-47, 49-50, 52.

Spectrum Technologies. 2006. Field Scout® Soil & Water 17 July 2006).

Fertility Level	SME	1:2 Dilution	Pour-Through	Plug Squeeze
None	0.00 to 0.75	0.00 to 0.25	0.00 to 1.00	0.00 to 1.00
Low	0.75 to 2.00	0.30 to 0.75	1.00 to 2.50	1.00 to 2.50
Ideal	1.50 to 3.00	0.30 to 1.50	1.00 to 6.00	1.00 to 5.00
High	2.50 to 4.00	0.75 to 1.50	4.00 to 6.00	2.50 to 5.00
Danger	>4.00	>2.50	>8.00	>8.00

## **Integrated Pest Management**

## **Plastic Tarping Increases Efficacy of MITC Fumigants** by Thomas D. Landis

by Thomas D. Landis

Soil fumigation is one of those topics that just won't seem to go away. When I first left college and started working in a nursery, I was idealistic and strongly antipesticide. However, it only took me one growing season of fighting weeds and diseases to call the fumigator.

Soil fumigation has been a standard cultural practice in bareroot nurseries for decades to control soilborne pests. Until the last 10 years or so, the fumigant of choice was a gaseous mixture of methyl bromide and chloropicrin (MBC) which was injected under a plastic tarp to contain the fumigant long enough for it to be effective (Figure 1). MBC fumigation was very effective but the future of this popular fumigant is in serious doubt. Methyl bromide has been identified as a significant ozone depleting substance, resulting in regulatory actions being taken by the U.S. Environmental Protection Agency and by the United Nations Environment Program (Montreal Protocol). MB is scheduled for eventual phase-out and, while this still hasn't happened, decreased availability has caused the cost of MBC fumigation to increase.

With the projected loss of MBC fumigants, many forest nurseries switched to fumigants using methyl isocyanate



Figure 1—Plastic tarping is standard practice for methyl bromide/chloropicrin fumigation, whereas dazomet and meta-sodium fumigants are contained with a roller and water seal.

(MITC) which is applied as a powder (Basamid<sup>®</sup>) or liquid (Vapam<sup>®</sup>). Following application, the MITC converts to a gas which is contained by a compressed "water seal" on the soil surface. MITC fumigants, especially Basamid<sup>®</sup>, has become the preferred fumigant in many forest nurseries although there have been problems with phytotoxicity to adjacent conifer crops. The escape of MITC gas in concentrations high enough

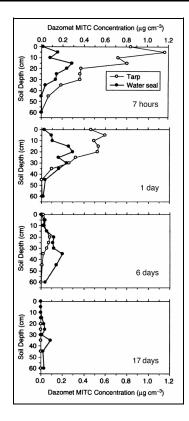


Figure 2—Recent research demonstrated that covering dazomet and metam-sodium with plastic tarps greatly increased the penetration and distribution of the gas (modified from Wang and others 2006).

to damage plants is evidence that the water seal isn't always effective. This is especially problematic on the coarse-textured sandy soils preferred for forest and conservation nursery crops.

I had always wondered why someone didn't try containing MITC with a plastic tarp, and was told that it was cost prohibitive and tarp disposal was also an issue. Recently, however, researchers conducted fumigation tests comparing the traditional water seal against a plastic tarp. The trials were done at 2 forest nurseries in Wisconsin and Georgia, both of which had sandy soils. Two fumigants were applied at each test site in the fall: dazomet (Basamid<sup>®</sup>), and a combinatiion of metamsodium (Vapam HL<sup>TM</sup>) and chloropicrin. The metamsodium/chloropicrin co-application has been shown to be as effective as MBC, especially against vellow nutsedge (Cyperus esculentus L), a weed with tubers resistant to fumigation. At each nursery, the 2 fumigants received either a water seal or a plastic tarp covering and the fumigant gases were monitored at regular depths in the soil.

Following fumigation, soil gas tests showed MITC concentrations remained high in soil layers above 12 inches, which is the effective rooting zones of most forest nursery crops (Figure 2). Fumigant concentrations were significantly higher under the plastic tarps than under the water seal, and the effect lasted for at least 3 days. The researchers concluded that the lowerr fumigant concentrations under the water seal, especially near the soil surface, were too low to be effective. At the Wisconsin nursery, over irrigation of the water sealed plots caused the fumigant to leach to lower soil depths, reducing its potential effectiveness.

In searching the FNN database, I found out that tarping of dazomet had been tried before. Bill Carey reported non-significant differences between tarped and not tarped applications of dazomet in southern pine nurseries but admitted being surprised at the results.

I would be remiss if I didn't mention that exhaustive research has been done to identify alternatives to chemical soil fumigation including bare fallowing, sawdust incorporation, solar treatments, steam treatments, and biocidal cover crops. While some treatments showed promise at certain nurseries, none worked at all nurseries and with all crops. Still, integrated pest management is the way to go and I'll continue to monitor the published literature for any new findings.

Summary— This research shows that plastic tarping is a more effective way to contain MITC fumigants, especially in sandy soils. However, follow-up research is application of dazomet, metamsodium and chlorpicrin. needed to prove tarping reduces population levels of soil Pest Management Science 62:263-273. pathogens such as Pythium, Phytophthora, and Fusarium. More importantly, comparisons need to be done at different nurseries and with several crops to show

that tarping of MITC fumigants increases seedling survival and growth. Future research could also be designed to test whether plastic tarping would also eliminate phytotoxicity damage to adjacent conifer crops.

#### **References:**

Borkenhagen JE. 1994. Basamid use and results in the Hayward State Nursery. IN: National proceedings, Forest and Conservation Nursery Associations, Landis TD, Dumroese RK, technical coordinators, Fort Collins (CO): USDA Forest Service, Rocky Mountain Forest and Range Experiment Station. General Technical Report RM-257:16-18.

Carey WA. 1994. Chemical alternatives to methyl bromide. IN: National proceedings, Forest and Conservation Nursery Associations, Landis TD, Dumroese RK, Technical coordinators. Fort Collins (CO): USDA Forest Service, Rocky Mountain Forest and Range Experiment Station, General Technical Report RM-257:4-11.

Hildebrand DM. Stone JK. James RL. Frankel SJ. 2004. Alternatives to preplant soil fumigation for western forest nurseries. Portland (OR): USDA Forest Service, Pacific Northwest Research Station, General Technical Report PNW-GTR-608. 27 p.

Wang D, Fraedrich SW, Juzwik J, Spokas K, Zhang Y, Koskinen WC. 2006. Fumigant distribution in forest nursery soils under water seal and plastic film after

## **Controlling Moss in Nurseries**

by Thomas D. Landis and James A. Altland

In the Winter, 2006 issue, Tom Landis mentioned the excellent article "Get a handle on liverwort" in which James Altland discusses all aspects of managing these plant pests. Since then, we thought we'd continue this theme with an article on ways to control mosses. These lower plants are similar to liverworts in that they reproduce from spores instead of seeds and thrive in moist and fertile nursery environments. Although they can become pests in both bareroot and container nurseries, mosses are particularly serious in containers where they cover the surface of the growing medium and interfere with water and nutrient infiltration (Figure 1). Larger mosses can also physically overshadow small seedlings and out compete them for light. The exact amount of damage caused by these plant pests is difficult to determine and varies from nursery to nursery, but Ross and Puritch (1981) conclude that damage is increasing, especially in older growing facilities.

**Hosts**. All species of seedlings can be affected by mosses but slower-growing conifers such as spruces and true firs are particularly vulnerable.

**Moss Development**. Mosses develop quickly and can affect the establishment of species that germinate and grow slowly. Once they cover the growing medium, they can choke out small seedlings, causing stunting and chlorosis. Even if the crop plants become established, moss "caps" interfere with water infiltration and reduce the effectiveness of fertigation or top-dressed fertilizers (Figure 1). Although no studies have been done, mosses may monopolize nutrient release from controlled-release fertilizer prills which are applied to the top of the container. Mosses and liverworts are more of a problem in open growing areas and shadehouses, where it is difficult to completely eliminate them between crops.

Although mosses continually enter nurseries by airborne spores, the main source of inoculum is from used containers or holdover plants. In a comprehensive study in British Columbia, no moss or liverwort spores were found in irrigation water or from peat or growing media samples (Ross and Puritch 1981). They concluded that the major sources of contamination in greenhouses were used containers and airborne spores, which are easily spread by fans.

**Cultural controls**. Mosses can be controlled by encouraging quick seed germination and vigorous early seedling growth. If they become established, the following practices have proven effective:



Figure 1 - When moss "caps" develop on small containers, they intercept water and fertilizer and retard seedling growth and development.

- Use a light-colored seed mulch or grit that completely covers the surface of the growing medium. Many container nurseries in the western US and western Canada use Target<sup>™</sup> Forestry Sand as a seed covering, and perlite has also been effective. At a recent Growers' meeting, sawdust was mentioned as an excellent seed mulch that retards the moss development.
- Reduce irrigation amount and frequency to allow the growing medium surface to dry out, which discourages moss development.
- Sanitize greenhouse benches and floors between crops and pay special attention to used containers. If you must holdover nursery stock that is already infested with mosses, treat them with one of the following chemicals.

#### **Chemical controls**

- Preventing spore germination— Of course, the ideal chemical will prevent mosses from developing in the first place. ZeroTol<sup>™</sup> has hydrogen dioxide as the active ingredient but also contains peroxyacetic acid, other surfactants, stabilizers and buffering agents. Tests have shown that ZeroTol has an oxidizing power 10 times that of ordinary hydrogen peroxide. When injected into irrigation water or sprayed on surfaces, ZeroTol kills the spores of algae, mosses, and liverworts before they can germinate.
- Killing mosses in containers— Several other chemicals have been used to control mosses on soils or growing media but few materials are registered specifically for that purpose. Haglund and others (1981) initiated a moss control test with several fungicides and surfactants, alone or in combination. X-77<sup>®</sup> was the least phytotoxic of the eight surfactants tested, and a tank mix of X-77<sup>®</sup> and the fungicide Captan gave "virtually complete" moss control. It was suggested that applications be made in the late afternoon on a cloudy day because phytotoxicity is more severe in bright sunlight. Where labeled, some preemergence herbicides prevent moss growth in containers or non-crop areas. Herbicides classified as PPO inhibitors (including oxyfluorfen, flumioxazin, and oxadiazon) provide contact postemergence burndown of small weeds including mosses and liverworts, and effective preemergence weed control up to 12 weeks. Fausey (2003) demonstrated that Goal (oxyfluorfen) and SureGuard (flumioxazin) provided excellent preemergence and postemergence moss control in containers.
- Controlling mosses in non-crop areas— Several chemicals have been used to control moss growth on greenhouse surfaces including Safer's De Moss<sup>®</sup>, copper sulfate and calcium hydroxide. Most common disinfectants such as chlorine bleach or even vinegar will kill mosses in non-crop areas. In a side-by-side comparison of chemicals thought to provide postemergence burndown of liverworts and mosses, Fausey (2003) demonstrated Scythe (pelargonic acid) to be the most effective product.

Obviously, any potential chemical control method should be carefully reviewed and tested before being attempted operationally.

#### Sources:

Copes WA. 2003. Efficacy of disinfestants applied to plant production surfaces. SNA Research Conference, Pathology and Nematology. 48: 212-214. URL: http:// www.sna.org/ research/03proceedings/3proceedingspdfs /section04.pdf (Accessed 31 July 2006).

Fausey JC. 2003. Controlling liverwort and moss now and in the future. HortTechnology. 13:35-38.

Haglund WA, Russell KW, Holland RC. 1981. Moss control in container-grown conifer seedlings. Tree Planters' Notes 32 (3):27-29.

Landis TD, Tinus RW, McDonald SE, Barnett JP. 1989. The Biological Component: Nursery Pests and Mycorrhizae, Vol. 5, The Container Tree Nursery Manual. Agric. Handbk. 674. Washington, DC: U.S. Department of Agriculture, Forest Service. 171 p.

Ross RLM, Puritch GS. 1981. Identification, abundance, and origin of moss, liverwort, and algal contaminants in greenhouses of containerized forest nurseries. Canadian Journal of Forest Research 11:356-360.

## **Surround<sup>®</sup> Crop Protectant**

by Thomas D. Landis

I'm always on the lookout for new pest control products that show promise for native plant crops, especially ones that are bio-friendly. So, when I heard about Surround<sup>®</sup> Crop Protectant at the recent Westside Greenhouse Growers' meeting, it sounded very promising.

Surround<sup>®</sup> is sprayed onto plants and forms a thin white "particle film" coating (Figure 1). According to their website, this coating acts as a protective barrier and repellant to insects while reflecting heat, keeping the plant cooler. The active ingredient is a specially modified kaolin, a naturally occurring clay that is also used as a food additive, in toothpaste, and in cosmetics. So, obviously, it's very safe to use. Surround<sup>®</sup> can be applied with standard commercial sprayers, hand-held sprayers and backpack sprayers and, because it is inert, it does not interfere with most other products when tank-mixed.

Surround<sup>®</sup> is still relatively new and I couldn't find any published research to support the manufacturer's claims. However, several Northwest growers have found it effective in preventing the sunscald that occurs when container seedlings are moved outside from the greenhouse or when plug seedlings are transplanted to bareroot beds. Of course, the coating only protects the current foliage and any new growth will be vulnerable. It should also have application for preventing outplanting shock, but again, that's just my conjecture. The Nursery Technology Cooperative at Oregon State University has established trials with Surround<sup>®</sup> at 2 Pacific Northwest nurseries. Initial observations indicate that it does indeed protect transplants from excessive light and heat, and it well be very interesting to see the final results.

I'm curious about the possibility of protecting crops from insect damage. The coating doesn't appear thick enough to physically prevent damage from piercing/sucking insects such as Lygus bug (*Lygus* spp.). I'm no entomologist but it could be that the whitish coating masks the normal light reflection of the host plant and therefore confuses the insects. If any of you have experience with Surround<sup>®</sup>, I'd appreciate hearing about it.

For more information, check out their website (http://www.engelhard.com/) or contact your local farm chemical supplier.

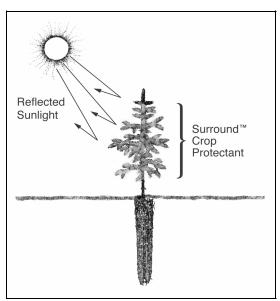




Figure 1 - When sprayed on plant foliage, Surround<sup>®</sup> forms a whitish coating that protects against sunscald and is also reported to retard insect attack.

## **Horticultural Humor**









Copies of the following journal articles or publications are free and can be ordered using the Literature Order Form on the last page of this section. Just write in the appropriate number or letter on the form and return it to us. Note that there are three restrictions:

1. Limit in the Number of Free Articles: In an effort to reduce mailing costs, we are limiting the number of free articles that can be ordered through the FNN literature service. All subscribers will be restricted to 25 free articles per issue.

2. Copyrighted Material. Items with © are copyrighted and require a fee for each copy, so only the title page and abstract will be provided through this service. If you want the entire article, then you can order a copy from a library service.

3. Special Orders (SO). Special orders are books or other publications that, because of their size or cost, require special handling. For some, the Forest Service has procured copies for free distribution, but others will have to be purchased. Prices and ordering instructions are given following each listing in the New Nursery Literature section.

# **Business Management**

1. The challenges and accomplishments in reforesting boreal sites in northern Ontario. Bradley, D. IN: The Thin Green Line: a symposium on the state-of-the-art in reforestation, proceedings, p.135-139. S.J. Colombo, ed. Ontario Ministry of Natural Resources, Forest Research

Information Paper 160. 2005. URL: http://rngr.net/ Publications/tgl. 2. Economic evaluation of methyl bromide

alternatives for the production of strawberries in the southeastern United States. Sydorovych, O., Safley, C. D., Ferguson, L. M., and Poling, E. B. HortTechnology 17(1):118-128. 2006.

3. Make greenhouse tasks more efficient and save. Bartok, J. W., Jr. Greenhouse Management and Production 26(3):68, 70. 2006.

4. Making ends meet in the forest nursery business. Kitchen, J. IN: The Thin Green Line: a symposium on the state-of-the-art in reforestation, proceedings, p.21-24. S.J. Colombo, ed. Ontario Ministry of Natural Resources, Forest Research Information Paper 160. 2005. URL: http://rngr.net/Publications/tgl.

5. Planting longleaf pine at wide spacings. South, D. B. Native Plants Journal 7(1):79-88. 2006.



6. The ABCs of PGRs. Rafter, D. Digger 50(3):43-47, 49. 2006. Plant growth regulators offer growers the closest thing to total control.

7. Mini seedlings -- a new forest regeneration system. Lindstrom, A., Hellqvist, C., and Stattin, E. IN: The Thin Green Line: a symposium on the state-of-the-art in reforestation, proceedings, p.59-61. S.J. Colombo, ed. Ontario Ministry of Natural Resources, Forest Research Information Paper 160. 2005. URL: http://rngr.net/ Publications/tgl.

8. A root-bound index for container-grown pines. South, D. B. and Mitchell, R. G. IN: The Thin Green Line: a symposium on the state-of-the-art in reforestation, proceedings, p.92-97. S.J. Colombo, ed. Ontario Ministry of Natural Resources, Forest Research Information Paper 160. 2005. URL: http://rngr.net/ Publications/tgl.

**9.** Root form of jack pine seedlings grown in a variety of containers. Colombo, S. J. and Chapman, K. A. IN: The Thin Green Line: a symposium on the state-of-theart in reforestation, proceedings, p.84. S.J. Colombo, ed. Ontario Ministry of Natural Resources, Forest Research Information Paper 160. 2005. URL: http://rngr.net/ Publications/tgl.

**10.** Turning off the tap: controlling nutrient leaching, growth and hardening of containerized white spruce seedlings through irrigation management. Carles, S. A., Stowe, D. C., Lamhamedi, M. S., and Fecteau, B. IN: The Thin Green Line: a symposium on the state-of-the-art in reforestation, proceedings, p.77-82. S.J. Colombo, ed. Ontario Ministry of Natural Resources, Forest Research Information Paper 160. 2005. URL: http://rngr. net/Publications/tgl.

# Diverse Species



**11.** <sup>©</sup> **Biodiversity -- the appreciation of different thought styles and values helps to clarify the term.** Mayer, P. Restoration Ecology 14(1):105-111. 2006.

**12. Breaking seed dormancy in black mulberry** (*Morus nigra* L.) by cold stratification and exogenous application of gibberellic acid. Koyuncu, F. Acta Biologica Cracoviensia Series Botanica 47(2):23-26. 2005.

**13.** © Building science and accountability into community-based restoration: can a new funding approach facilitate effective and accountable restoration? Reeve, T., Lichatowich, J., Towey, W., and Duncan, A. Fisheries 31(1):17-24. 2006.

**14.** Comparison of methods for seeding Nebraska sedge (*Carex nebrascensis*) and Baltic rush (*Juncus balticus*). Tilley, D. J. and Hoag, J. C. Native Plants Journal 7(1):95-99. 2006.

**15.** Control of knotweed and other invasive species and experiences restoring native species in the Pacific Northwest US. Davenport, R. Native Plants Journal 7 (1):20-26. 2006.

**16.** Desiccation, cryopreservation and germination of seeds of the rare wetland species, *Plantago cordata* Lam. Pence, V. C. and Clark, J. F. Seed Science and Technology 33(3):767-770. 2005.

**17. Effects of smoke and fire-related cues on** *Penstemon barbatus* seeds. Abella, S. R. American Midland Naturalist 155(2):404-410. 2006.

#### **18.** © Establishing *Artemisia tridentata* ssp. *wyomingensis* on mined lands: science and economics. Schuman, G. E., Vicklund, L. E., and Belden, S. E. Arid Land Research and Management 19(4):353-362. 2005.

**19.** © Gametophyte fragment growth of three common desert mosses on artificial and natural substrates. Jones, P. R. and Rosentreter, R. The Bryologist 109(2):166-172. 2006.

**20.** © Genetic diversity and distribution of *Sarracenia purpurea* (Sarraceniaceae) in the western Lake Superior basin. Karberg, J. M. and Gale, M. R. Canadian Journal of Botany 84(2):235-242. 2006.

**21. Genetic fingerprinting of golden seal using AFLP markers.** Zhou, S. and Sauve, R. J. Native Plants Journal 7(1):72-77. 2006.

22. © Germination of drupelets in multi-seeded drupes of the shrub *Leptecophylla tameiameiae* (Ericaceae) from Hawaii: a case for deep **physiological dormancy broken by high temperatures.** Baskin, C. C., Baskin, J. M., Yoshinaga, A., and Thompson, K. Seed Science Research 15(4):349-356. 2005.

**23.** © Hydrologic factors affecting initial willow seedling establishment along a subalpine stream, Colorado, U.S.A. Woods, S. W. and Cooper, D. J. Arctic, Antarctic, and Alpine Research 37(4):636-643. 2005.

**24. Invasive plants: the name game.** Altland, J. Digger 50(3):26-31. 2006.

**25. Moss propagation in Glacier National Park's native plant nursery.** McDonough, S. Native Plants Journal 7(1):27-30. 2006.

**26.** Native grass seeding and forb planting establishment in a degraded oak savanna plant community in the Coast Range foothills of western Oregon. Vance, N., Neill, A., and Morton, F. Native Plants Journal 7(1):35-46. 2006.

**27. The pot planter -- a new attachment for the Waterjet Stinger.** Hoag, J. C. Native Plants Journal 7 (1):100-101. 2006.

**28.** Propagating native Salicaceae for riparian restoration on the Hopi Reservation in Arizona. Landis, T. D., Dreesen, D. R., Pinto, J. R., and Dumroese, R. K. Native Plants Journal 7(1):52-60. 2006.

**29.** Propagation protocol for the endangered crenulate lead plant *Amorpha herbacea* var. *crenulata*. Roncal, J., Fisher, J. B., Fellows, M. Q. N., Wendelberger, K. S., Maschinski, J., and Fidelibus, M. W. Native Plants Journal 7(1):89-93. 2006.

**30.** © Reestablishing roots of a Mohawk community and a culturally significant plant: sweetgrass. Shebitz, D. J. and Kimmerer, R. W. Restoration Ecology 13 (2):257-264. 2005.

**31.** © Restoration of a restinga sandy coastal plain in Brazil: survival and growth of planted woody species. Zamith, L. R. and Scarano, F. R. Restoration Ecology 14 (1):87-94. 2006.

**32. Restoration of native plants on Catalina Island, California.** Serrill, W. D. Native Plants Journal 7(1):4-14. 2006.

**33.** © Seed ecology and germination treatments in *Magnolia dealbata*: an endangered species. Corral-Aguirre, J. and Sanchez-Velasquez, L. R. Flora 201 (3):227-232. 2006.

**34.** © Seed germination of five *Helianthemum* species: effect of temperature and presowing treatments. Perez-Garcia, F. and Gonzalez-Benito, M. E. Journal of Arid Environments 65(4):688-693. 2006.

**35. Seed production protocols for** *Anaphalis margaritacea*, *Eriophyllum lanatum* and *Eriogonum umbellatum*. Aarchibald, C. Native Plants Journal 7 (1):47-51. 2006.

**36.** Seed quality testing of native species. Elias, S., Garay, A., Schweitzer, L., and Hanning, S. Native Plants Journal 7(1):15-19. 2006.

**37.** © Stream restoration databases and case studies: a guide to information resources and their utility in advancing the science and practice of restoration. Jenkinson, R. G., Barnas, K. A., Braatne, J. H., Bernhardt, E. S., Palmer, M. A., and Allan, J. D. Restoration Ecology 14(2):177-186. 2006.

38. Understanding cultural reasons for the increase in 2006.
both restoration efforts and gardening with native plants. McMahan, L. R. Native Plants Journal 7(1):31-34. 2006.
46. Romutrie



**39.** © Effects of variable nitrogen fertilization on growth, gas exchange, and biomass partitioning in black spruce and tamarack seedlings. Islam, M. A. and Macdonald, S. E. Canadian Journal of Botany 83 (11):1574-1580. 2005.

**40.** © Exponential fertilization of *Pinus monticola* seedlings: nutrient uptake efficiency, leaching fractions, and early outplanting performance. Dumroese, R. K., Page-Dumroese, D. S., Salifu, K. F., and Jacobs, D. F. Canadian Journal of Forest Research 35 (12):2961-2967. 2005.

**41. Fertilizing plants to keep them healthy.** Powell, C. C. Greenhouse Grower 24(5):48, 50, 52. 2006.

**42.** © Fourth year response of aspen seedlings to lime, nitrogen and phosphorus applied at planting and 1 year after planting. van den Driessche, R., Niemi, F., and Charleson, L. Forest Ecology and Management 219 (2-3):216-228. 2005.

**43.** Nitrogen availability from high-nitrogencontaining organic fertilizers. Hartz, T. K. and Johnstone, P. R. HortTechnology 16(1):39-42. 2006. Compares seabird guano, hydrolyzed fish powder, feather meal, and blood meal.

**44. Nutrient uptake and leaching on citrus nursery production in substrate with two fertilizer management programs.** Bataglia, O. C., Quaggio, J. A., Ferreria de Abreu, M., and Ronchini Boaventura, P. S. Acta Horticulturae 697:281-284. Proceeding of the International Symposium on Soilless Culture and Hydroponics. 2005.

**45. Reduction of phosphatic and potash fertilizer in sweet corn production by pre-transplanting application of potassium phosphate to plug seedlings.** Watanabe, K., Murayama, T., Niino, T., Nitta, T., and Nanzyo, M. Plant Production Science 8(5):608-616. 2006.

**46.** Root-zone electrical conductivity monitoring for nutrient loading and spiking of container tree seedlings. Timmer, V. R., Teng, Y., and Jacobs, D. F. IN: The Thin Green Line: a symposium on the state-of-the-art in reforestation, proceedings, p.98. S.J. Colombo, ed. Ontario Ministry of Natural Resources, Forest Research Information Paper 160. 2005. URL: http://rngr. net/Publications/tgl.

47. Soil nutrient supply rates as an indicator of site suitability and seedling growth requirements. Hangs, R. D., Greer, K. J., and Van Rees, K. C. J. IN: The Thin Green Line: a symposium on the state-of-the-art in reforestation, proceedings, p.151-158. S.J. Colombo, ed. Ontario Ministry of Natural Resources, Forest Research Information Paper 160. 2005. URL: http://rngr.net/ Publications/tgl.

48. Test for success Kackley, K., Peters, C., and Ferry, S. Greenhouse Management and Production 26(7):82-84, 86, 88-89. 2006. Ensure a successful crop by following a planned testing program.

49. Testing 1,2,3... diagnosing nutrient deficiencies. Altland, J. Digger 50(2):47-54. 2006.

50. © Why does phosphorus limitation increase wood density in Eucalyptus grandis seedlings? Thomas, D. S., Montagu, K. D., and Conroy, J. P. Tree Physiology 26 (1):35-42. 2006.

# **General and Miscellaneous**



51. Benchmark renewal standards: what you see in what you get... (NOT)!! Bowling, C. and White, R. G. IN: The Thin Green Line: a symposium on the state-ofthe-art in reforestation, proceedings, p.131-134. S.J. Colombo, ed. Ontario Ministry of Natural Resources, Forest Research Information Paper 160. 2005. URL: http://rngr.net/Publications/tgl.

52. Challenges and successes in regeneration practices in the northern Mediterranean basin. Ciccarese, L. IN: 61. Successful stock production for forest The Thin Green Line: a symposium on the state-of-theart in reforestation, proceedings, p.3-10. S.J. Colombo, ed. Ontario Ministry of Natural Resources, Forest Research Information Paper 160. 2005. URL: http://rngr. net/Publications/tgl.

53. © Ecological restoration, environmentalism and the Dutch politics of "New Nature". van der Heijden, H.-A. Environmental Values 14(4):427-446. 2005. "New Nature" refers to the practice in which superfluous agricultural lands are "given back to nature" to compensate for the loss of "old nature" in other parts of the Netherlands.

54. © The effects of slash and stump removal on productivity and quality of forest regeneration operations -- preliminary results. Saarinen, V.-M. Biomass and Bioenergy 30(4):349-356. 2006.

55. Forest regeneration trends: dinosaurs, political correctness, and the future. Wagner, R. G. IN: The Thin Green Line: a symposium on the state-of-the-art in reforestation, proceedings, p.37-43. S.J. Colombo, ed. Ontario Ministry of Natural Resources, Forest Research Information Paper 160. 2005. URL: http://rngr.net/ Publications/tgl.

56. Growth and yield of all-aged Douglas-fir - western hemlock forest stands: a matrix model with stand diversity effects. Liang, J., Buongiorno, J., and Monserud, R. A. Canadian Journal of Forest Research 35 (10):2368-2381.2005.

57. © Implementing carbon credits for forests based on green accounting. Cairns, R. D. and Lasserre, P. Ecological Economics 56(4):610-621. 2006.

58. Public knowledge, opinion, and support of forest restoration: a survey of residents in northern Arizona. Ostergren, D. and Ruther, E. J. IN: Colorado Plateau II: Biophysical, socioeconomic, and cultural research, p. 25-35.University of Arizona Press 2005.

59. Regeneration practices in Scandinavia: state-ofthe-art and new trends. Mattsson, A. IN: The Thin Green Line: a symposium on the state-of-the-art in reforestation, proceedings, p.26-31. S.J. Colombo, ed. Ontario Ministry of Natural Resources, Forest Research Information Paper 160. 2005. URL: http://rngr.net/ Publications/tgl.

60. © Regeneration standards: what has the past to show us? Armson, K. A. Forestry Chronicle 81(6):781-784.2006.

regeneration: what foresters should ask nursery managers about their crops (and vice versa). Dumroese, R. K., Jacobs, D. F., and Landis, T. D. IN: The Thin Green Line: a symposium on the state-of-theart in reforestation, proceedings, p.14-20. S.J. Colombo, ed. Ontario Ministry of Natural Resources, Forest Research Information Paper 160. 2005. URL: http://rngr. net/Publications/tgl.

62. © Viability of carbon offset-generating afforestation projects in boreal Ontario. Biggs, J. and Leaksonen-Craig, S. Forestry Chronicle 82(1):70-76. 2006.

SO. The Thin Green Line: a symposium on the stateof-the-art in reforestation, proceedings. Colombo, S. J. Ontario Ministry of Natural Resources, Forest Research Information Paper 160. 175 p. 2005. ORDER FROM: Ontario Forest Research Institute, 1235 Queen Street

East, Sault Ste. Marie, ON, Canada P6A 2E5 Canada. Phone: 705-946-2981. E-mail: information.ofri@mnr. gov.on.ca. Free. Most papers are included individually in Zargar, M. Y., Khan, M. A., Parry, S. N., Ahmad, M., this issue of FNN. URL: http://rngr.net/Publications/tgl.

## **Genetics and Tree** Improvement



63. Conservation of Castanea dentata germplasm of the southeastern United States. Alexander, M. T., Worthen, L. M., and Craddock, J. H. Acta Horticulturae 693:485-490. Proceedings of the 3rd International Chestnut Congress. 2005 Abreu, C.G.; Rosa, E.; & Monteiro, A.A., eds. Proceedings of 3rd International Chestnut Congress.

64. Genic diversity, genetic structure, and mating system of Brewer spruce (Pinaceae), a relict of the Arcto-Tertiary forest. Ledig, F. T., Hodgskiss, P. D., and Johnson, D. R. American Journal of Botany 92 (12):1975-1986. 2005.

65. © Postglacial colonization and population genetic relationships in the Pinus contorta complex. Fazekas, A. J. and Yeh, F. C. Canadian Journal of Botany 84 (2):223-234. 2006.

66. © Rangewide provenance variation in Atlantic white-cedar (Chamaecyparis thyoides): early survival and growth in New Jersey and North Carolina plantations. Mylecraine, K. A., Kuser, J. E., Zimmermann, G. L., and Smouse, P. E. Forest Ecology and Management 216(1-3):91-104. 2005.

67. © Recovery of American chestnut characteristics following hybridization and backcross breeding to restore blight-ravaged Castanea dentata. Diskin, M., Steiner, K. C., and Hebard, F. V. Forest Ecology and Management 223(1-3):439-447. 2006.

## Mycorrhizae and **Beneficial Microorganisms**



68. © The effect of Frankia and Paxillus involutus on the performance of Alnus incana subsp. rugosa in mine tailings. Markham, J. H. Canadian Journal of Botany 83(11):1384-1390. 2005.

69. © Effect of inoculation of Pseudomonas on the growth and development of fir and spruce seedlings. and Khursheed, S. Indian Journal of Microbiology 45 (4):313-315, 2005.

70. Mycorrhizal biotechnology for reclamation of oil sand composite tailings and tailings land in Alberta. Quoreshi, A. M., Khasa, D. P., Bois, G., Jany, J. L., Begrand, E., McCurdy, D., and Fung, M. IN: The Thin Green Line: a symposium on the state-of-the-art in reforestation, proceedings, p.122-127. S.J. Colombo, ed. Ontario Ministry of Natural Resources. Forest Research Information Paper 160. 2005. URL: http://rngr.net/ Publications/tgl.

71. © Rhizobacteria isolated from loblolly pine seedlings mediate growth-promotion of greenhousegrown loblolly, slash, and longleaf pine seedlings. Enebak, S. A. Forest Science 51(6):541-545. 2005.

72. Twenty years later -- revisiting a jack pine mycorrhizae study near Raith, Ontario. Luckai, N. J. IN: The Thin Green Line: a symposium on the state-ofthe-art in reforestation, proceedings, p.160-163. S.J. Colombo, ed. Ontario Ministry of Natural Resources, Forest Research Information Paper 160. 2005. URL: http://rngr.net/Publications/tgl.

73. Variations in the responses of Acacia mangium to inoculation with different strains of Bradyrhizobium sp. under nursery conditions. Jayakumar, P. and Tan, T. K. Symbiosis 41(1):31-37. 2006.



74. 2 vent systems offer options. Bartok, J. W., Jr. Greenhouse Management and Production 26(6):105. 2006.

75. Airflow options affect crop growth. Both, A. J. Greenhouse Management and Production 26(5):59-62, 64. 2006. Whether you choose natural or mechanical ventilation, even air distribution inside the greenhouse is important for uniform crops.

76. The benefits of fan-and-pad evaporative cooling systems. Bartok, J. W., Jr. Greenhouse Management and Production 26(5):70-72. 2006.

**77. Build and maintain greenhouses with energy conservation in mind.** Both, A. J. and Mears, D. R. Greenhouse Management and Production 26(5):54-56. 2006.

**78.** Curtain checkup. Dean, P. Greenhouse Grower 24 (4):35-36, 38. 2006.

**79. How to prevent fires.** Bartok, J. W., Jr. Greenhouse Management and Production 26(4):65. 2006.

**80. Keep your greenhouse cool this summer: options allow growers to save money.** Both, A. J. Greenhouse Management and Production 26(4):45-46, 48. 2006.

#### 81. Manage shade curtains based on accumulated

**light.** Parbst, K. Greenhouse Management and Production 26(4):49-52. 2006. Monitoring the daily light integral can help prevent over shading and unnecessary overheating.

#### 82. Temperatures affect growth. Runkle, E. S.

Greenhouse Management and Production 26(4):58, 60. 2006.

## Outplanting Performance



**83.** Afforestation in the central hardwood forest region of the USA. Davis, A. S. and Jacobs, D. F. IN: The Thin Green Line: a symposium on the state-of-theart in reforestation, proceedings, p.48-53. S.J. Colombo, ed. Ontario Ministry of Natural Resources, Forest Research Information Paper 160. 2005. URL: http://rngr. net/Publications/tgl.

**84.** © Black willow cutting survival in streambank plantings, southeastern United States. Pezeshki, S. R. and Shields, F. D., Jr. Journal of the American Water Resources Association 42(1):191-200. 2006.

**85.** © Comparison between field performance of cuttings and seedlings of *Eucalyptus globulus*. Gaspar, M. J., Borralho, N., and Lopes Gomes, A. Annals of Forest Science 62(8):837-841. 2005.

# 86. © Container characteristics influence *Pinus pinea* seedling development in the nursery and field.

Dominguez-Lerena, S., Herrero Sierra, N., Carrasco Manzano, I., Ocana Bueno, L., Penuelas Rubira, J. L., and Mexal, J. G. Forest Ecology and Management 221(1-3):63-71. 2006.

**87. Defining seedling specifications for** *Eucalyptus globulus*: effects of seedling size and container type on early after-planting performance. Close, D. C., Bail, I., Hunter, S., and Beadle, C. L. Australian Forestry 69(1):2-8. 2006.

**88. Effect of plant date on stand establishment** Kiiskila, S. IN: The Thin Green Line: a symposium on the state-of-the-art in reforestation, proceedings, p.102-106. S.J. Colombo, ed. Ontario Ministry of Natural Resources, Forest Research Information Paper 160. 2005.

URL: http://rngr.net/Publications/tgl.

**89.**© Effects of organic matter removal, soil compaction, and vegetation control on 5-year seedling performance: a regional comparison of Long-Term Soil Productivity sites. Fleming, R. L., Powers, R. F., Foster, N. W., and Kranabetter, J. M. Canadian Journal of Forest Research 36(3):529-550. 2006.

**90.** © Effects of site preparation treatments on early growth and survival of planted longleaf pine (*Pinus palustris* Mill.) seedlings in North Carolina. Knapp, B. O., Wang, G. G., Walker, J. L., and Cohen, S. Forest Ecology and Management 226(1-3):122-128. 2006.

**91.** © The effects of soil compaction and fertilizer application on the establishment and growth of *Pinus radiata*. Simcock, R. C., Parfitt, R. L., Skinner, M. F., Dando, J., and Graham, J. D. Canadian Journal of Forest Research 36(5):1077-1086. 2006.

**92.** © Establishment and early growth of dryland plantings of Arizona cypress in New Mexico, USA. Harrington, J. T., Loveall, M. W., and Kirksey, R. E. Agroforestry Systems 63(2):183-192. 2004.

**93. Extending the planting period of dormant and growing Norway spruce container seedlings to early summer.** Luoranen, J., Rikala, R., Konttinen, K., and Smolander, H. Silva Fennica 39(4):481-496. 2005.

**94.** Gap planting in conifer pure stand in Japan. Ochiai, Y. and Ishizuka, M. IN: The Thin Green Line: a symposium on the state-of-the-art in reforestation, proceedings, p.116-119. S.J. Colombo, ed. Ontario Ministry of Natural Resources, Forest Research Information Paper 160. 2005. URL: http://rngr.net/ Publications/tgl.

**95.** © Harvesting impacts on understory regeneration in two-storied Douglas-fir stands. Newton, M. and Cole, E. C. Western Journal of Applied Forestry 21 (1):14-18. 2006. 96. <sup>©</sup> Influence of soil scarification on reindeer foraging and damage to planted Pinus sylvestris seedlings. Roturier, S. and Bergsten, U. Scandinavian Journal of Forest Research 21(3):209-220. 2006.

97. © Intensive forest management affects loblolly pine (Pinus taeda L.) growth and survival on poorly drained sites in southern Arkansas. Rahman, M. S., Messina, M. G., and Fisher, R. F. Southern Journal of Applied Forestry 30(2):79-85. 2006.

98. C Long-term seedfall, establishment, survival, and 106. C Root morphology, stem growth and field growth of natural and planted ponderosa pine in the Colorado Front Range. Shepperd, W. D., Edminster, C. B., and Mata, S. A. Western Journal of Applied Forestry 21(1):19-26. 2006.

99. Maximizing nutrient storage in nursery culture to promote retranslocation and growth of outplanted seedlings. Salifu, K. F., Jacobs, D. F., and Birge, Z. IN: The Thin Green Line: a symposium on the state-of-theart in reforestation, proceedings, p.86-91. S.J. Colombo, ed. Ontario Ministry of Natural Resources, Forest Research Information Paper 160. 2005. URL: http://rngr. net/Publications/tgl.

100. Nine different nursery fertilizer regimes still affecting jack pine plantation growth after 12 years. Smith, W., Willis, D., and Colombo, S. J. IN: The Thin Green Line: a symposium on the state-of-the-art in reforestation, proceedings, p.164-169. S.J. Colombo, ed. Ontario Ministry of Natural Resources, Forest Research Information Paper 160. 2005. URL: http://rngr.net/ Publications/tgl.

101. © Performance of planted Engelmann spruce and subalpine fir seedlings in British Columbia's southern mountains. Lajzerowicz, C. C., Vyse, A., Jull, M., and Newsome, T. Forestry Chronicle 82(1):84-94. 2006.

102. © Physical sheltering and liming improve survival and performance of mountain birch seedlings: a 5-year study in a heavily polluted industrial barren. Eranen, J. K. and Kozlov, M. V. Restoration Ecology 14(1):77-86. 2006.

103. Risks related to the extension of the planting period of Norway spruce container seedlings: drought -- growth stage dynamics and handling practices. Helenius, P., Luoranen, J., and Rikala, R. IN: The Thin Green Line: a symposium on the state-of-theart in reforestation, proceedings, p.101. S.J. Colombo, ed. Ontario Ministry of Natural Resources, Forest Research Information Paper 160. 2005. URL: http://rngr. net/Publications/tgl.

104. © The role of below-ground competition during early stages of secondary succession: the case of 3year-old Scots pine (Pinus sylvestris L.) seedlings in an abandoned grassland. Picon-Cochard, C., Coll, L., and Balandier, P. Oecologia 148(3):373-383. 2006.

105. © Root growth and nutrient uptake of Norway spruce container seedlings planted in mounded boreal forest soil. Heiskanen, J. and Rikala, R. Forest Ecology and Management 222(1-3):410-417. 2006.

performance of seedlings of two Mediterranean evergreen oak species raised in different container types. Tsakaldimi, M., Zagas, T., Tsitsoni, T., and Ganatsas, P. Plant and Soil 278(1-2):85-93. 2005.

107. Seedling size and reforestation success: how big is big enough? Grossnickle, S. C. IN: The Thin Green Line: a symposium on the state-of-the-art in reforestation, proceedings, p.144-149. S.J. Colombo, ed. Ontario Ministry of Natural Resources, Forest Research Information Paper 160. 2005. URL: http://rngr.net/ Publications/tgl.

108. © Simulating the effects of reforestation on a large catastrophic fire burned landscape in northeastern China. Wang, X., He, H. S., Li, X., Chang, Y., Hu, Y., Xy, C., Bu, R., and Xie, F. Forest Ecology and Management 225(1-3):82-93. 2006.

109. © Synergistic stem volume response to combinations of vegetation control and seedling size in conifer plantations in Oregon. Rosner, L. S. and Rose, R. Canadian Journal of Forest Research 36(5):930-944.2006.

110. © Using natural stand development patterns in artificial mixtures: a case study with cherrybark oak and sweetgum in east-central Mississippi, USA Lockhart, B. R., Ezell, A. W., Hodges, J. D., and Clatterbuck, W. K. Forest Ecology and Management 222 (1-3):202-210. 2006.



111. © Application of slow-release tablets to enhance white pine regeneration: growth response and efficacy against white pine blister rust. Pitt, D. G., Meyer, T., Park, M., MacDonald, L., Buscarini, T., and Thompson, D. G. Canadian Journal of Forest Research 36(3):684-698.2006.

**112. Blow thrips and mites away.** Opit, G., Nechols, J., Williams, K., and Margolies, D. Greenhouse Grower 24 (3):8-10, 12. 2006. Mechanical blowers speed the predator-sprinkling process and research shows their effectiveness.

**113.** © Compost and manure mediated impacts on soilborne pathogens and soil quality. Darby, H. M., Stone, A. G., and Dick, R. P. Soil Science Society of America Journal 70(2):347-358. 2006.

**114. Different from the norm.** Ong, K. L. American Nurseryman 203(4):22-25. 2006. A plant pathology expert explains why alternative, environmentally friendly materials and products should be used in controlling plant disease.

**115. Eradication of** *Phytophthora nicotianae* and *Rhizoctonia solani* by double layer solarization in tomato seedbeds. Perez, A. R., Hernandez, S. D., and Llobet, L. G. Acta Horticulturae 698:207-211. Proceedings of the 6th International Symposium on chemical and non-chemical soil and substrate disinfestation. 2005.

**116.** © Fumigant distribution in forest nursery soils under water seal and plastic film after application of dazomet, metam-sodium and chloropicrin. Wang, D., Fraedrich, S. W., Juzwik, J., Spokas, K., Zhang, Y., and Koskinen, W. C. Pest Management Science 62(3):263-273. 2006.

**117. How to clean and disinfect your greenhouse.** Smith, T. Greenhouse Management and Production 26 (5):47-48, 50-52. 2006. Take the opportunity to thoroughly clean greenhouses between crop cycles when greenhouses and totally empty.

**118. Managing plant health.** Powell, C. C. Greenhouse Grower 24(2):66-67. 2006. Learn how to promote the health of your plants with the Integrated Plant Health Management system.

**119.** © Microsatellite markers identify three lineages of *Phytophthora ramorum* in US nurseries, yet single lineages in US forest and European nursery populations. Ivors, K., Garbelotto, M., Vries, I. D. E., Ruyter-Spira, C., Hekkert, B. T., Rosenzweig, N., and Bonants, P. Molecular Ecology 15(6):1493-1505. 2006.

**120.** *Phytophthora* **spp. on beech seedlings in some forest nurseries of south Poland.** Stepniewska, H. IN: Phytophthora spp. in nurseries and forest stands, p. 47-52. Forest Research Institute, Warsaw, Poland. 2005.

**121.** Root rots offer challenges to greenhouse, field growers. Hausbeck, M. Greenhouse Management and Production 26(4):61-62. 2006.

**122.** © Seed treatment with phosphonate (AG3) suppresses *Pythium* damping-off of cucumber seedlings. Abbasi, P. A. and Lazarovits, G. Plant Disease 90(4):459-464. 2006.

**123.** Spot treating may, or may not, help target specific pests. Cloyd, R. Greenhouse Management and Production 26(7):98, 100-101. 2006.

**124.** © Stock-type susceptibility and delineation of treatment areas for a cryptic *Pinus radiata* root disease. Hood, I. A., Kimberley, M. O., and Gardner, J. F. Phytopathology 96(6):630-636. 2006.

**125.** © Why vegetation increases pine weevil damage: bridge or shelter? Petersson, M., Nordlander, G., and Orlander, G. Forest Ecology and Management 225(1-3):368-377. 2006.



**126. 3 factors affect pesticide runoff and leaching.** Newman, J. Greenhouse Management and Production 26 (2):68-69. 2006.

**127.** Are botanical insecticides safer than synthetics? Chalker-Scott, L. American Nurseryman 203(4):10. 2006.

**128. Precautionary pesticide selection.** Snedeker, S. M. American Nurseryman 203(3):26-28, 30-31. 2006. Health concerns are driving the availability of numerous resources to determine the proper and safe use of pesticides.

**129. Safe pesticide use for healthy plants.** Powell, C. C. Greenhouse Grower 24(7):80, 82, 84. 2006. Read pesticide labels, understand the Material Safety Data Sheet, be concerned about safety when mixing and applying pesticides, and have a safe storage unit.

**130.** Using pesticides effectively. Powell, C. C. Greenhouse Grower 24(8):68, 70, 72, 74. 2006.

# Seedling Harvesting And Storage



**131. Greenhouse on wheels: new shipping technology converts dry vans into nursery stock haulers.** Digger 50(1):46-47. 2006. A Plant ProTek liner system allows dry vans to be used in place of refrigerated trailers to increase transportation resource options.

**132.** <sup>©</sup> The physiological responses of oak seedlings to warm storage. Cabral, R. and O'Reilly, C. Canadian Journal of Forest Research 35(10):2413-2422. 2005.

# Seedling Physiology And Morphology



**133.** © Atmospheric carbon dioxide enrichment reduces carbohydrate and nitrogen reserves in overwintering *Picea mariana*. Bertrand, A. and Bigras, F. J. Scandinavian Journal of Forest Research 21(1):3-13. 2006.

**134.** Change of cold hardiness in bare-rooted Norway spruce planting stock during autumn and its effect on survival. Sarvas, M. Journal of Forest Science 49 (3):133-139. 2003.

**135.** Determination of effects of desiccation and frost stresses on the physiological quality of Norway spruce (*Picea abies* [L.] Karst.) seedlings by measurement of electrolyte leakage from the root system. Sarvas, M. Journal of Forest Science 48(8):366-371. 2002.

**136. Effect of desiccation on the root system of Norway spruce** (*Picea abies* [L.] Karst.) seedlings and a possibility of using hydrogel STOCKOSORB for its protection. Sarvas, M. Journal of Forest Science 49 (11):531-536. 2003.

**137.** © Effects of light acclimation on the photosynthesis, growth, and biomass allocation in American chestnut (*Castanea dentata*) seedlings. Wang, G. G., Bauerle, W. L., and Mudder, B. T. Forest Ecology and Management 226(1-3):173-180. 2006.

**138.** © Effects of light intensity on the growth and energy balance of photosystem II electron transport in *Quercus alba* seedlings. Wang, G. G. and Bauerle, W. L. Annals of Forest Science 63(2):111-118. 2006.

**139.** © Effects of nitrogen fertilization and temperature on frost hardiness of Aleppo pine (*Pinus* 

*halepensis* Mill.) seedlings assessed by chlorophyll fluorescence. Puertolas, J., Gil, L., and Pardos, J. A. Forestry 78(5):501-511. 2005.

**140.** © Gravitropism of pine radicles in the dark. He, D. and South, D. B. New Forests 31(2):165-172. 2006.

**141.** © Quality assessment of temperature zone deciduous hardwood seedlings. Wilson, B. C. and Jacobs, D. F. New Forests 31(3):417-433. 2006.

**142. Seedling development of** *Araucaria araucana* (**Mol.**) Sim, J. S. and Tesche, M. Phyton (Austria) 45 (3):355-362. 2005.

**143.** © Tamarack response to salinity: effects of sodium chloride on growth and ion, pigment, and soluble carbohydrate levels. Renault, S. Canadian Journal of Forest Research 35(12):2806-2812. 2006.



**144.** © Evaluating desiccation sensitivity of *Quercus rubra* acorns using X-ray image analysis. Goodman, R. C., Jacobs, D. F., and Karrfalt, R. P. Canadian Journal of Forest Research 35(12):2823-2831. 2005.

**145.** © Lodgepole pine and white spruce germination: effects of stratification and simulated aging. Krakowski, J. and El-Kassaby, Y. A. Silvae Genetica 54 (3):138-144. 2005.

**146.** © Post-germination effects of the smoke-derived compound 3-methyl-2H-furo[2,3-c]pyran-2-one, and its potential as a preconditioning agent. van Staden, J., Sparg, S. G., Kulkarni, M. G., and Light, M. E. Field Crops Research 98(2-3):98-105. 2006.

**147.** © The response of prechilled alder and birch seeds to drying, freezing, and storage. De Atrip, N. and O'Reilly, C. Canadian Journal of Forest Research 36 (3):749-760. 2006.

**148.** Successful 1-y storage of swamp white oak acorns. Hoss, G. Native Plants Journal 7(1):69-71. 2006.



**149. 4 steps to better pour-through** Fisher, P. R., Douglas, A. C., and Agro, W. R. Greenhouse Management and Production 26(2):50-54. 2006.

**150. Bioadditives incorporated.** Conroy, A. M. Greenhouse Grower 24(8):34, 36, 37. 2006. Media mixes that include beneficial organisms and biofungicides prior to purchase can lighten the load for growers.

**151. Douglas fir bark: a complicated but competent substrate** Altland, J. Digger 50(6):23-30. 2006.

**152.** Growth responses of scots pine seedlings grown in peat-based media amended with natural zeolite. Ayan, S. and Tufekcioglu, A. Journal of Environmental Biology 27(1):27-34. 2006.

**153. How to soil test small containers.** Fisher, P. R., Douglas, A. C., and Argo, W. R. Greenhouse Management and Production 26(3):46-47, 49-50, 52. 2006. The plug squeeze and direct sensor methods are alternative techniques for testing pH and electrical conductivity.

**154.** Leaching of composts from agricultural wastes to prepare nursery potting media. Carrion, C., Abad, M., Fornes, F., Noguera, V., Maquieira, A., and Puchades, R. Acta Horticulturae 697:117-124. Proceeding of the International Symposium on Soilless Culture and Hydroponics. 2006.

**155. Management considerations for using container mulches.** Altland, J. Digger 50(4):26-32, 34. 2006.

**156.** © Processes influencing soil carbon storage following afforestation of pasture with *Pinus radiata* at different stocking densities in New Zealand. Scott, N. A., Tate, K. R., Ross, D. J., and Parshotam, A. Australian Journal of Soil Research 44(2):85-96. 2006.

**157. Proper use of soils and media.** Powell, C. C. Greenhouse Grower 24(3):66-68. 2006.



**158.** Characteristics and role of *Acacia auriculiformis* on vegetation restoration in lower subtropics of China. Peng, S. L., Liu, J., and Lu, H. F. Journal of Tropical Forest Science 17(4):508-525. 2005.

**159.** Competitiveness of two strains of *Pisolithus tinctorius* on seedlings of three Dipterocarp species under nursery and field conditions. Chang, Y. S., Lee, S. S., Lapeyrie, F., and Yazid, M. S. IN: Plantation technology in tropical forest science, p. 199-206. Springer-Verlag. 2006.

**160.** © Dormancy and germination in three *Acacia* (Fabaceae) species from central Argentina. Funes, G. and Venier, P. Seed Science Research 16(1):77-82. 2006.

**161. Early growth and physiological characteristics of planted seedlings in La Mesa Dam watershed, Philippines.** Combalicer, M. S., Lee, D. K., Woo, S. Y., Lee, Y. K., and Jany, Y. H. Philippine Agricultural Scientist 88(3):305-316. 2005.

**162. Effect of enrichment planting on restoring the logged-over Dipterocarps in a tropical rainforest of central Sumatra.** Okimori, Y., Kikuchi, J., and Hardiwinoto, S. IN: Plantation technology in tropical forest science, p. 231-238. Springer-Verlag. 2006.

**163.** Effects of indole butyric acid concentrations and media on rooting of leafy stem cuttings of *Shorea parvifolia* and *Shorea macroptera*. Aminah, H., Nor Hasnita, R. M. N., and Hamzah, M. Journal of Tropical Forest Science 18(1):1-7. 2006.

**164.** Growth and biomass of *Acacia mangium* Willd. stands planted as bare-root and container seedlings. Kamo, K., Jamalung, L., and Mohammad, A. JARQ (Japan Agricultural Research Quarterly) 39(4):299-305. 2005.

**165.** Natural barriers to natural disasters: replanting mangroves after the tsunami. Barbier, E. B. Frontiers in Ecology and the Environment 4(3):124-131. 2006.

**166.** Planting techniques and growth of Dipterocarps in an abandoned secondary forest in East Kalimantan, Indonesia. Matsune, K., Soda, R., Sunyoto, Tange, T., Sasaki, S., and Suparno IN: Plantation technology in tropical forest science, p. 221-229. Springer-Verlag. 2006.

**167. Reforestation and biodiversity in the Asia-Pacific region.** Kikkawa, J. IN: Plantation technology in tropical forest science, p. 247-263. Springer-Verlag. 2006.

**168.** © Seed dormancy and germination of *Ficus lundellii* and tropical forest restoration. Garcia, X., Hong, T. D., and Ellis, R. H. Tree Physiology 26(1):81-5. 2006.



#### 169. Optimizing the water relations of cuttings.

Davies, F. T., Jr. American Nurseryman 203(8):30-33. 2006.

**170.** © Stockplant management for optimized rhizogenesis in *Tectona grandis* stem cuttings. Singh, S., Bhandari, A. S., and Ansari, S. A. New Forests 31 (1):91-96. 2006.

**171.** The vegetative propagation possibilities of black alder [*Alnus glutinosa* subsp. *barbata* (C.A. Mey.) **Yalt.] by softwood cuttings.** Ayan, S., Yahyaoglu, Z., Gercek, V., Sahin, A., and Sivacioglu, A. Pakistan Journal of Biological Sciences 9(2):238-242. 2006.

## Water Management and Irrigation



**172.** How critical is greenhouse water treatment? Merrill, L. and Konjoian, P. Greenhouse Management and Production 26(6):88. 2006.

**173. It's all about the formulation.** Fulton, J.

Greenhouse Grower 24(8):30-31. 2006. The Sure Flow system from CH20 is a simple, on-site generation of a patented chelant disinfectant compound.

### 174. Opportunities for conservation with precision

**irrigation.** Sadler, E. J., Evans, R. G., Stone, K. C., and Camp, C. R. Journal of Soil and Water Conservation 60 (6):371-378. 2005.

**175. Soil texture and water management.** Zartman, R. E. American Nurseryman 203(5):32-34. 2006.

**176. Watering practices and plant health.** Powell, C. Greenhouse Grower 24(4):42, 44, 46. 2006.

## Weed Control

**177.** Control of purple nutsedge (*Cyperus rotundus*) with herbicides and mowing. Brecke, B. J., Stephenson, D. O., and Unruh, J. B. Weed Technology 19(4):809-814. 2005.

**178.** © **Dormant season vegetation management in broadleaved transplants and direct sown ash** (*Fraxinus excelsior* L.) seedlings. Willoughby, I., Dixon, F. L., and Clay, D. V. Forest Ecology and Management 222(1-3):418-426. 2006.

**179.** © The efficacy of pre-emergence herbicides on problem weeds in woodland regeneration. Dixon, F. L., Clay, D. V., and Willoughby, I. Crop Protection 25 (3):259-268. 2006.

**180.** © Germination inhibition of undesirable seed in the soil using microwave radiation. Velazquez-Marti, B., Gracia-Lopez, C., and Marzal-Domenech, A. Biosystems Engineering 93(4):365-373. 2006.

**181.** A history of weed control in the United States and Canada. Timmons, F. L. Weed Science 53(6):748-761. 2005.

**182.** Leaching and persistence of herbicides for kudzu (*Pueraria montana*) control on pine regeneration sites. Berisford, Y. C., Bush, P. B., and Taylor, J. W., Jr. Weed Science 54(2):391-400. 2006.

**183.** Managing weeds in the greenhouse. Senesac, A. Greenhouse Management and Production 26(2):42-46. 2006. A good strategy integrates regular scouting, good sanitation and optimal use of chemicals.

**184. Research examines a new tool for control of creeping wood sorrel.** Altland, J. Digger 50(7):24-28. 2006.

**185.** Top 10 principles for managing competing vegetation to maximize regeneration success and longterm yields. Wagner, R. G. IN: The Thin Green Line: a symposium on the state-of-the-art in reforestation, proceedings, p.32-36. S.J. Colombo, ed. Ontario Ministry of Natural Resources, Forest Research Information Paper 160. 2005. URL: http://rngr.net/ Publications/tgl.

**186. War of weeds** Senesac, A. American Nurseryman 203(11):22-24. 2006.

# Literature Order Form Summer 2006

Please fill out a separate order form for each person ordering literature. Write in the number or letter of the articles in which you are interested in the spaces at the bottom of this page. Note that we will only provide free copies of the first 25! For items that require a copyright fee, you will receive the title page with abstract and ordering instructions if you want the entire article. Fax or mail this form to:

Forest Nursery Notes J.H. Stone Nursery 2606 Old Stage Rd. Central Point, OR 97502 TEL: 541.858.6166 FAX: 541.858.6110 E-mail: rewatson@fs.fed.us

Name:	Position:	
Department:	Nursery/Company:	
Mailing address:		
Street Address:		
City:	State/Province:	
Country:	Zip/Postal Code:	
Telephone:	FAX:	
E-mail:	Website:	

In order to keep costs reasonable we will provide free copies of the first 25 articles. Fill in the number or letter each article from the New Nursery Literature section in the following spaces:

\_\_\_\_

## **RNGR** Contacts

## Contact Information for Reforestation, Nurseries, and Genetic Resources (RNGR) Team

Technology Transfer Services	Region of Responsibility	Who To Contact	
Technical Assistance about Forest and Conservation Nurseries	Western US	To Be Determined	
National Nursery Specialist Forest Nursery Notes Container Tree Nursery Manual Proceedings of Nursery Meetings Native Plants Journal	US and International	Kas Dumroese USDA Forest Service 1221 S. Main Street Moscow, ID 83843 TEL: 208.883.2324 FAX: 208.885.2318 E-Mail: kdumroese@fs.fed.us	
Technical Assistance about Tree Improvement and Genetic Resources Technical Assistance about Forest and Conservation Nurseries	Southeastern US	George Hernandez USDA Forest Service Cooperative Forestry 1720 Peachtree Road NW, Suite 811N Atlanta, GA 30367 TEL: 404.347.3554 FAX: 404.347.2776 E-Mail: ghernandez@fs.fed.us	
Technical Assistance about Forest and Conservation Nurseries	Northeastern US	Ron Overton Regeneration Specialist USDA Forest Service, S&PF	
Technical Assistance about Tree Improvement and Genetic Resources	US and International	<ul> <li>Purdue University</li> <li>1159 Forestry Building</li> <li>West Lafayette, IN 47907-1159</li> <li>TEL: 765.496.6417</li> <li>FAX: 765.496.2422</li> <li>E-Mail: roverton@fs.fed.us</li> </ul>	
Technical Assistance about Tree and Shrub Seed	US and International	Bob Karrfalt Director National Tree Seed Laboratory 5675 Riggins Mill Road Dry Branch, GA 31020 TEL: 478.751.4134 FAX: 478.751.4135 E-Mail: rkarrfalt@fs.fed.us	

# U.S. DEPARTMENT OF AGRICULTURE FOREST SERVICE J. HERBERT STONE NURSERY 2606 OLD STAGE ROAD 2606 OLD STAGE ROAD CENTRAL POINT, OR 97502

OFFICIAL BUSINESS PENALTY FOR PRIVATE USE TO AVOID PAYMENT OF POSTAGE \$300

PRSRT STD US POSTAGE PAID PORTLAND OR PERMIT NO. G-40